Prediction and Classification of Stress in Humans

Lakshmi Priya¹, Chaithra B², Kavana R³, Manjulamma A⁴ & Meghana S⁵

¹Assistant Professor, ^{2,3,4 & 5}Department of Computer Science and Engineering ACS College of Engineering, Bangalore, India **DOI**: https://doi.org/10.34293/acsjse.v2i2.30

Abstract - To avoid serious health problems, researchers are working difficult to come up with effective methods for detecting and coping with excessive amounts of stress. Facial gestures are an essential part of human speech. Researchers in psychology, computer science, neuroscience, and other fields are increasingly interested in a human-computer interface device for automated face recognition or facial expression recognition. as well as similar areas. The machine identifies frontal faces in photographs and codes each frame according to a series of dimensions. A system for acquiring the corresponding information is inside this case of sentiment classification utilizing a biologic output or a thermodynamic picture, which was being used, it is necessarily researched extensively. To develop efficient strategies for identifying and controlling elevated levels of stress in order to reduce severe health effects. Facial gestures are an essential part of human speech. Researchers are particularly involved in a human-computer interface device for automated face recognition or facial expression recognition. In the photographs, the machine senses frontal faces and codes each frame according to certain dimensions. Experimentation indicate that the proposed algorithm can detect more efficient action.

I INTRODUCTION

Human emotion detection is used in a number of contexts where extra protection or knowledge about the individual is needed. It can be seen as a follow-up to face detection, under which we will be expected to implement a second layer of protection that detects both the face and the emotion. Recently, as a result of modern people's high feelings of anxiety, a method was designed can detect not if a person feels stressed as well as provide reviews all along path of stress reduction when the user is stressed. We also suggested that the student's emotions be recognised and that the concerned class teacher be informed. The students' interpretation of lessons is being monitored, and their timetable is being revised.

Has now, as a result of the high levels of stress experienced by modern people, a system has been created for recognize if one person gets stressed as well as provide comments designed to reduce strain. Many biosignal-based techniques have been studied in the sector of stress recognition. Similarly, A user may feel rejected despite the fact that the body should be equipped with measuring devices in order to assess biosignals. As a result, various studies using thermal imaging to detect stress have really been performed. However, since strain cannot be recognised without thermal imaging materials, it is difficult to recognise strain in everyday life. In contrast, some experiments that used a general picture for stress recognition was using a fairly simple function. We suggest a method for recognising tension using strong features derived from facial images collected by a specific lens in this article. We often use the position of facial points that indicate a significant difference when agitated in order to understand more productive characteristics.

Observing a student's progress is critical to overall performance and holding their on track to achieve their objectives. The outcomes of their success should be communicated to parents or family in the form of a standardised school report that explains what their child will learn and how much they have progressed. In the United Kingdom, one in every five students is from another country, and their parents talk little English. Teachers' written records may not be entirely understood by these Black, Asian, and Minority Ethnic (BAME) communities, so final reports may not necessarily satisfy them. While it is recommended that school papers be published in the student's main language, that's not always possible. There are presently no computer-based approaches for converting report results to a qualitative production that takes into account a student's attitudes as well as their participation and exam results. Victories do not improve when content marking is well defined, but a teacher's happiness may rise if a student's behavior improves. Such data should be addressed when measuring a student's performance because there is a strong connection between students with favorable feelings about their learning and positive exam grades.

Such information should be considered when evaluating a student's results because there is a clear link between optimistic emotions towards studying and good exam scores. CIT is a strong and efficient instrument for researching storey perception by mining thoughts and emotions. It is, indeed, a challenging challenge since the paradigm needs a thorough comprehension of the laws of formal and informal language, as well as standard and unusual language, semantic and syntactic language. The majority of the existing approaches are focused primarily on text syntactic representations - a method that mainly depends on degrees of word co-occurrence.

Sentiment analysis, whose specific tasks are emotion recognition and polarity identification, is one of the most widely used applications of NLP. While the former focuses on gathering a series of emotion identifiers, the latter identifies the targets on which opinions were articulated in a sentence and decides whether the opinions are positive, negative, or neutral. The goal in this case is the student, and the characteristics are the student's actions. The statement is on "John" and the view is optimistic in the phrase "John is a happy, positive student who often gives of her best."

This project utilises emotion analysis to interpret and comprehend the meaning of written statements from teachers in the school study, translating them into quantitative results. As these three measures are combined with success and achievement, the system measures each student's academic success. This framework would allow educational institutions to satisfy demand over a congested school network while also aligning with how corporations use advanced technologies, as schools should not be handled differently than other market sectors.

The following is where the content of the article was arranged: The section II is dedicated to similar sentiment analysis studies. In section III, we'll go over the procedure we used and the dataset we used. In section IV, the observations and their discussion are discussed, while in section V, the conclusions and future work are illustrated.

II LITERATURE SURVEY

1. Detection of Stress in Human Brain

The purpose of this paper is always to establish any tension detector and a stress level marker device that uses the Electroencephalogram (EEG) signal to calculate the pain levels of the nervous system. The assessment of tension has been achieved using impulses from both the brainstem of the brain. The thirty subjects' brain waves are captured as they solve five math problems. We conclude that when discussing these issues, the participants experience five distinct levels of stress: 'Comforted,' 'Less pressured,' 'Fairly Stressed,' 'Strong Stressed,' and 'Scarily Stressed.' Following that, the EEG data will be analyzed and functions collected. For identifying the anxiety levels in the nervous system, we built a back - propagation algorithm. For research purposes, we create a new query range that includes both simple and complicated statistical queries. While working on this issue collection, we track the patient's EEG info. We collect six feature values from the user's processed EEG results. These inputs are converted into a recurrent neural network that has been developed. The stressor is estimated by the neural net, and the estimated maximum stress is seen in the 'Anxiety Showing' series.

2. Detecting Stress in Real-Life Situations with Mobile Phones and Functional Sensors

In today's world, many illnesses have been linked to stress. Devices, android phones, and smart headbands had also recent times been an essential part of life and are widely used. This brought up the question of if devices and sensor networks can sense and avoid tension. Throughout this study, we'll look at past research that use iphones and accessing to track tension in everyday life. The various studies studying strain detecting in everyday life is small, despite the fact there seem to be a lot of studies on stress detection in controlled experimental situations. We'll separate and explore the changes based on the behavioral mode used and the context in which they were created, along with an institution, a college, a vehicle, or unregulated everyday life. We'll also go through some interesting therapies, treatment options, and testing issues.

3. Towards a multimodal measurement-based automatic early stress recognition system for workplace environments

Pressure is a big concern in every culture, as it triggers a slew of health issues as well as substantial financial losses in industries. Continuously heavy mental staffing levels and endless technical growth, which results in dynamic changes but the needing to evolve, exacerbate the problem for staff members. It is useful to identify stress in the initial phases in place to avert it from being persistent and causing permanent damage. Regrettably, there is currently no tool for predicting early tension that is manual, persistent, and inoffensive. Because of the integrative existence of strain and the investigations done in this field, the proposed methodology will rely on a variety of modes As a result, this study summarises and synthesises early efforts in automated stress identification, examining observations made along the 3 key therapies, notably, social, neurological, and emotional modes, as well as conceptual assessments, in guiding the researcher on the much more suitable approaches to have and, as a result, to promote the emergence of suicidal ideation.

4. Stress Recognition in Web Users Using Non-invasive Physiological Variables and Digital Signal Processing

The detection systems controlled by semi and sont des receptors are used to create a strain warning system. The analysis technique signal normalisation for physiological sensing, recovery with specified indicators, then evaluative detection using such a smart experience were all part of the implementation of this proposed method. Four signs are tracked and distinguish affective conditions in a device user: Skin Temperature, Galvanic Skin Reply (GSR), Blood Volume Pulse (BVP), Pupil Diameter (PD), and Galvanic Skin Reply (ST). the one who is being managed to watch description of psychological processes including "stressed" and "happy" is done using a Clustering Algorithm. The findings suggest that the behavioral signs being tracked do, in effect, existing , in reality, when humidity levels are added to the exchange relationship, they also have strong association with critical psychological status of our research participants. In comparison towards the other various experimental signs tracked, the retina depth was considered to be among the most important determinant state predictor.

5. Stress Detection using Face Images and Facial Landmarks

We suggest a stress classification method based on face photos and locations in either task. A system for capturing the existing data is needed to improve the quality of having a set and use a bio symbol or spectral image, which is already being extensively researched taken with such a proper camera. To fix these flaws, we proposed an enhancement that would accurately sense stress in images taken with a normal camera. We have developed a deep computational model that takes face region as feedback, helping us to talk about the fact how eye, tongue, and body gestures are all very similar When a human is depressed, it is irregular circumstances. The suggested algorithm understands tension more efficiently, according to present measurements.

6. Intelligent Student behavior Analysis System for Real Classrooms

We offer an analytical student behaviour monitoring framework for documented classrooms that identifies students' wrist, moving, and resting activities automatically. Because of the different scale behaviours, poor detail, and extremely unbalanced behaviour samples, recognizing these behaviours is very difficult. To resolve any such problems, we first hold a huge students to send repository across thirty colleges, then mark these actions window using class labels, translating the behaviour translation task onto object detector. Then, for student identification, we suggest an optimised Smoother R-CNN, a formal image retrieval model. To solve size changes, we first introduce a novel grid detecting body. Second, we suggest a new function fusion technique for detecting limited behaviours that is computationally light. Finally, to address extreme class inequities, we use OHEM (Online

Hard Example Mining). Equipment usually on our actual dataset indicate a 3.4 percent rise in graph while retaining the same degree of accuracy.

7. Grey relational analysis of students' behavior in LMS

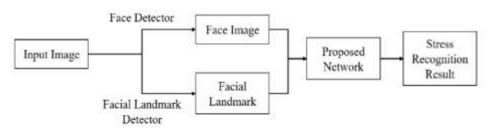
The aim of that very theory is to investigate how students act in the Powerpoint educational process. Investigators are curious to learn whether there is a connection regarding students' obtained by the two and their results use Grey contextual model to describe and forecast their In the App engine system, they report their actual ratings. We created teaching journals for mainly 2 algebra for all first classes at a generalized institution in Taiwan's institute of management. The latest data come by the first school term ranked matches, which include everything from an initial analysis to alternatives. Increasing and polynomials functions are examples of longitudinal and logarithmic functions. Twelve google places have been created to cover many of the relevant subjects in the report. This group's GRA findings are used to assess increasing online grading activity is substantially linked to schools' final mark.

III PROPOSED METHODOLOGY

We present an approach to increase stress recognition performance in this part, About Overall Picture

Face image and facial landmark detection are conducted initially in this suggested algorithm for stress recognition. For face detection, we employ a deep learning method that uses three networks to much more precisely detect the position of the face. We employ a hand-crafted approach that uses the characteristics are arranged in a flow collected by random-fem and regression tree classifier to recognize facial landmarks. The general framework is depicted in the flowchart below.

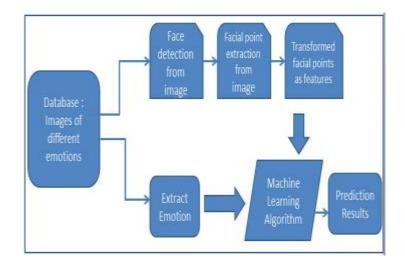
Facial photos and face landmarks recognized earlier are fed into the proposed network, which then outputs stress recognition results. The below figure depicts the planned network.



To optimize neural network structure, we apply shortcut mapping and bottleneck architecture in the proposed network. It is feasible to shorten the process of learning and define the learning direction by using direct translation to a architecture of its neural network that has been deepened due to the various layers. Because of the increased depth, it is now able to simply adjust the deep neural network and improve accuracy. The amount of characteristics can also be reduced while the set of feature maps can also be increased by using bottleneck approach. is increased, resulting in improved performance and lower computing costs.

IV WORKING SYSTEM DESIGN

The overall design of a system is shown in the system design. In this part, we go through the system's design in great depth:



Phases in Facial Expression Recognition

The face recognition system is taught by taking pictures of various facial expressions and utilising a supervised learning technique. Picture capture, face identification, image preprocessing, feature extraction, and classification are all part of the system's training and testing phase. Face detection and feature extraction are performed on face pictures, and the results are then divided into six classes, each of which corresponds to one of the six fundamental expressions listed below:

Image Acquisition

Static pictures or image sequences are utilised to recognise face expressions. Face images may be recorded using a camera.

• Face detection

Face Detection is a handy tool for identifying a person's face. In the training dataset, a Haar classifier named Voila-Jones face detector is used to detect faces, which is built using Opencv. The difference in average intensity in different areas of the picture is encoded using Haar like features, which are made up of black and white linked rectangles with the value of the feature being the sum of pixel values in black and white regions.

• Image Pre-processing

The elimination of noise and normalisation against pixel location or brightness variations are all part of image pre-processing.

- Color Normalization
- Histogram Normalization

E-ISSN: 2582-9610

• Feature Extraction

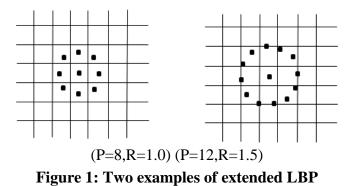
The feature is chosen. In a pattern classification issue, the vector is the most essential component. After pre-processing, the picture of the face is utilized to extract the key characteristics. Scale, posture, translation, and changes in light level are all fundamental issues in picture categorization.

V INPUT / OUTPUT DESIGN

The LBP method, which is explained below, is used to extract the key features:

Local Binary Pattern

The feature extraction approach is known as LBP. The original LBP operator used decimal numbers to point to pixels in a picture, which are LBPs, also known as LBP codes, are a kind of LBP and represent a local patterns over each other image. By removing the centre pixel value in a 3 X 3 area, each pixel is evaluated towards its 8 neighbors. As a consequence, almost all integers are represented as 1, while negative digits are represented as 0. A binary value is given for each pixel by accumulating every one of these binary digits in a circular motion, beginning only with top-left neighbor's. Aproduced binary number's equivalent decimal value is then utilized to designate the supplied pixel. LBPs or LBP codes are the abbreviations for the generated binary numbers.



The basic LBP operator's drawback is that it can't capture the prominent characteristics of big scale buildings because to its tiny 33 neighbourhood. As a result, the operator was eventually expanded to employ neighbourhoods of various sizes to deal with texture at different scales. By utilising spherical neighbourhoods and bilinearly approximating the pixel values, any length and amount of pixels in the image can be accomplished. The extended LBP is illustrated in the examples above, where (P, R) indicates spots of samples on a circle of radius R.

User uniform patterns are a further expansion of LBP. Whenever a binary string is generated circular, an LBP is called similar if it contains a maximum of two predictor of behavioural intention between 0 to 1 or the other way around. Uniform patterns include 00000000, 001110000, and 11100001, for example. A labelled picture f1(x, y) histogram can be described as

 $Hi = \sum_{x,y} I(f_1(x,y)=i), i=0,...,n-1 (1)$

Where n was its number of distinct tags that the LBP operator produces, and

ACS Journal for Science and Engineering

I(A)={^{1Aistrue} 0Aisfalse (2)

This histogram shows how small micro-patterns like borders, patches, and flat regions were spread throughout the entire image picture. When extracting features from a face, it's important to keep in mind that spatial information is equally important. As a result, the facial picture is split into m tiny areas R0, R1,...,Rm, and a spatially the term enhanced histogram has been defined as R0, R1,...,Rm. [2]

 $Hi = \sum_{x,y} I(f_l(x,y) = i) I((x,y) \in R_j(3)$

Classification

The dimensionality of data generated by the feature extraction approach is quite large, thus classification is used to minimise it. Because features for objects belonging to various classes should have distinct values, classification will be done using a neural network method.

Convolution Layer

Convolution is the first surface in the purpose of removing details from a source images. Convolution preserves the link among pixels by understanding image properties utilizing tiny squares of data input. It's a simple distinct technique that takes an image matrix and a filters or kernels as input.

- An image matrix (volume) of dimension (h x w x d)
- A filter (f_h x f_w x d)
- Outputs a volume dimension (h f_h + 1) x (w f_w + 1) x 1




Figure 2: Image matrix multiplies kernel or filter matrix

Convolutional Neural Networks

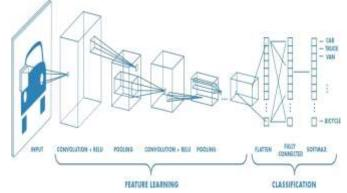


Figure 3: Neural Network with Many Convolutional Layers

Results



Нарру



Neutral



Scared



Angry



Figure 4: Accuracy Graph

VI CONCLUSION

Using facial pictures and locations, we suggest a stress neural network. As a finding of the analysis, we were able to prove that using feature vectors enhanced stress technique will help. Since they help us to motivating eye, mouth, and head gestures, facial symbols are better at sensing tension. We also discovered that to use a grey face picture of the right size increased efficiency by better recognizing strain detail.

The use of eye, mouth, and brain connectivity details from either the duration axis will be used in larger researches to enhance strain classification results.

VII REFERENCES

- [1] Yekta, Niazchalabianloo, & Eniz Ekiz (2020). To improve the performance of ambulatory stress detection with smart watches, personal stress level clustering and decision level smoothing were used. IEEE Access
- [2] S.Sriramprakash, V. D. Prasanna, and O. R. Murthy (2017).Detecting stress in the workplace. Procedia computer science, 115, 359-366.
- [3] M. N. H. Mohd, M. Kashima, K. Sato, and M. Watanabe (2015).Non-invasive and non-contact monitoring of mental stress using stereo thermal and visual sensors. International Journal of Affective Engineering, 14(1), 9-17.
- [4] Prasetio, B. H., Tamura, H., &Tanno, K. (2018, May). Support Vector Slant Binary Tree Architecture for Facial Stress Recognition Based on Gabor and HOG Feature. In 2018 International Workshop on Big Data and Information Security (IWBIS) (pp. 63-68).IEEE.
- [5] Zhang, K., Zhang, Z., Li, Z., & Qiao, Y. (2016). Joint face detection and alignment using multit ask cascaded convolutional networks. IEEE Signal Processing Letters, 23(10), 1499-1503.